



The #1 Stop For Your Employment Needs!

NEWSLETTER

Spring 2011

A publication of the One-Stop Job Market Partners' Association. Edited by Department of Labor, Licensing & Regulation staff in Salisbury, Maryland.

Lower Shore Workforce Investment Board

Ruth Baker **Derek Bland** Peggy Bradford Margaret Dennis **Ted Doukas Greg Eberts** Paula Erdie Joey Gardner **Robert McIntyre** Freddy Mitchell **Diana Nolte** John Ostrander Jennifer Shahan **Renee Stephens Daniel Thompson** E.C. Townsend Maria Waller Donna Weaver Zoraida M. Williams

Contact Newsletter Staff

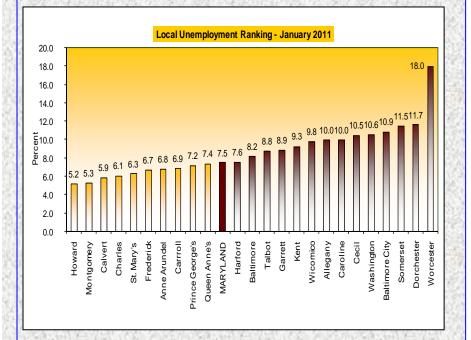
917 Mt. Hermon Road Salisbury, MD 21804 Phone: 410-341-6515 Fax: 410-334-3454 salisbury@dllr.state.md.us onestopjobmarket.org

To be notified by email when the latest edition of the newsletter is posted on our website, or to comment regarding this issue, please contact Greg Eberts at geberts@dllr.state.md.us.

Monthly Labor Review

By Greg Eberts, Lower Shore Labor Exchange Administrator Department of Labor, Licensing & Regulation, Division of Workforce Development and Adult Learning

Unemployment rates by place of residence were released for January 2011. The latest rates published by the Department of Labor, Licensing & Regulation were 11.5% for Somerset County, 9.8% for Wicomico County, and 18.0% for Worcester County. This compares with a Maryland statewide unemployment rate of 7.5% and a United States rate of 7.2% for January 2011. The chart below depicts the unemployment rates by county for the state of Maryland in January 2011.



Detailed labor market information is available on the Department of Labor, Licensing and Regulation website located at: <u>http://dllr.state.md.us/lmi/mlr/</u>.

Inquiries regarding methodology, additional information, or general assistance may be directed to:

Department of Labor, Licensing and Regulation Division of Workforce Development and Adult Learning Office of Workforce Information and Performance 1100 North Eutaw Street Baltimore, Maryland 21201 (410) 767-2250

Job Market Quarterly Activities January Through March 2011

By Greg Eberts, Lower Shore Labor Exchange Administrator

The One-Stop Job Market participates in a variety of workforce development activities on the Lower Shore. This is to provide a brief overview of the wide range of partner sponsored workshops, meetings, and events that were held from January through March 2011.

Workshops - The following workshops and training sessions were held during the period:

- Department of Labor, Licensing & Regulation (DLLR) Early Intervention Job Search Workshops
- DLLR/Lower Shore Workforce Alliance (LSWA) WIA Orientations
- Division of Rehabilitation Services (DORS) Group Orientations
- DORS Benefits Counseling
- Department of Social Services (DSS) Orientation For New Customers
- Job Corps Orientation For New Customers
- LSWA Start your Own Business Workshop
- MD Capital Énterprises Small Business Workshops
- Telamon English As A Second Language Training
- Telamon English In The Workplace Training
- Telamon GED Classes (funded by a grant from LSWA)
- Telamon Youth Program Workshops
- Tri-County Workforce Development Initiative (TCWDI) Life Skills Training
- TCWDI Money Management Workshop

Events - Staff were involved in the following employment and training related activities during the quarter:

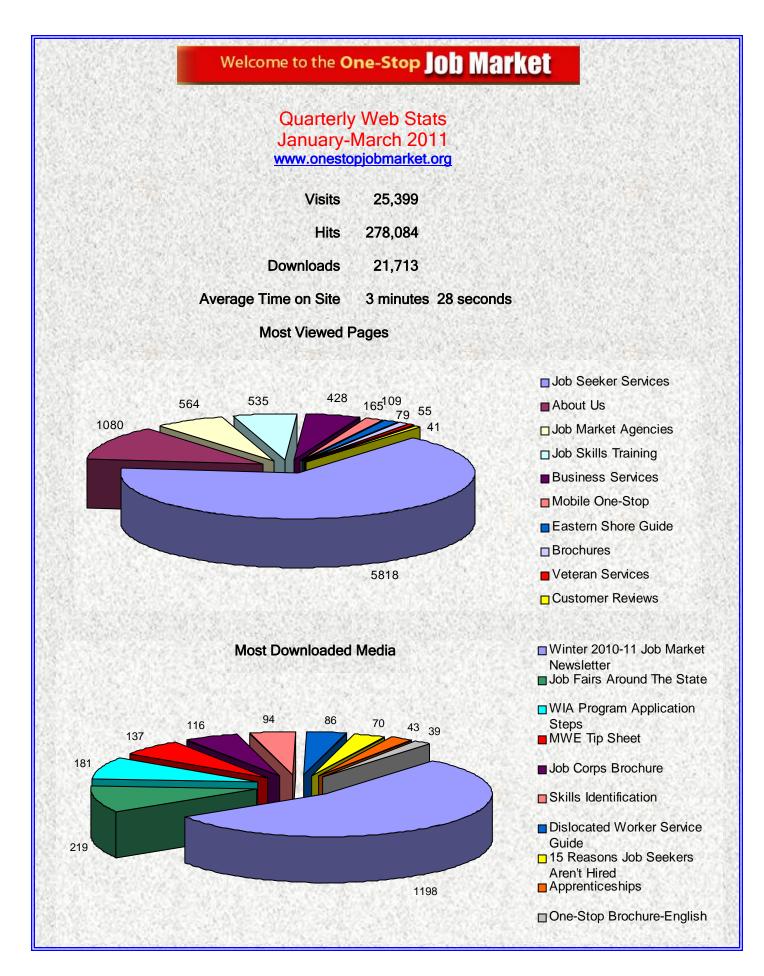
- DSS Advisory Board Meeting
- Health Coverage Tax Credit Staff Meeting
- LSWA Board of Directors Meeting
- LSWA Staff Meetings
- LSWA Workforce Investment Act (WIA) Counselors Meetings
- LSWA WIA Assessments
- MCEA Informational Session
- One-Stop Job Market Leadership Meetings
- Shore Transit Directors Meeting
- Shore Transit Staff Training
- Telamon Food Distribution
- Telamon Staff Meeting
- Telamon Health Day Meeting
- Tri-County Council Staff Meeting
- Tri-County Council Events Committee Meeting
- Tri-County Manufacturers' Roundtable Meeting
- Tri-County Workforce Development Initiative (TCWDI) Meetings
- Unemployment Insurance Appeals Hearings
- WIB Steering Committee Meeting

Job Fairs - Businesses regularly use the Job Market facilities to recruit and interview new employees. The following employers held job fairs at the One-Stop Job Market or Job Market employees participated in off-site job fairs held by these employers during the period:

- AFLAC
- Mountaire Farms Inc.- Selbyville
- ServiceToday

For a complete list of upcoming activities, please go to the Yahoo calendar located at: <u>http://calendar.yahoo.com/lsjm03</u>.

Check back often as the calendar changes daily.





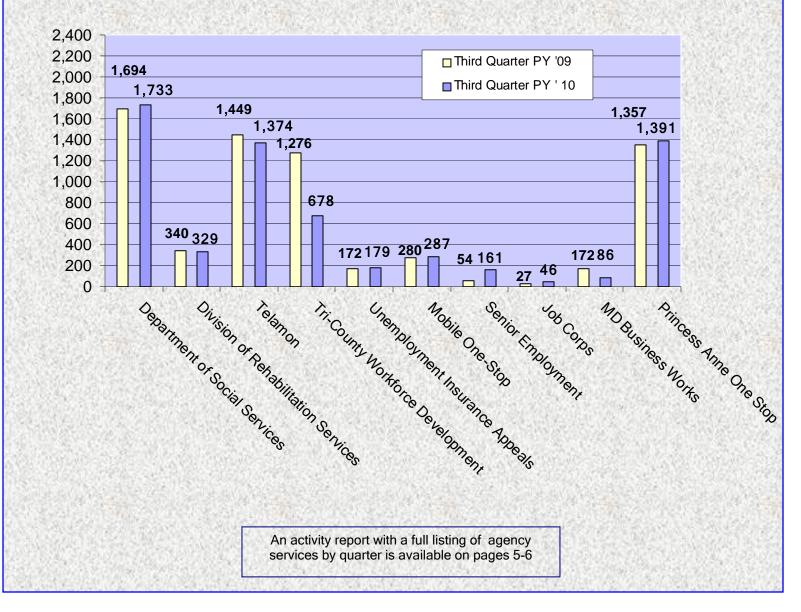
Quarterly Charts

Program Years 2009 and 2010 Second Quarter Over Quarter

The chart at right represents activity of the Department of Labor, Licensing and Regulation (DLLR) only. All Job Market customers qualify for DLLR's universally accessible labor exchange services. As a result, the agency serves large numbers of job seekers and this chart provides additional detail.

,000			
,000		 	
5,000		 5,857	<u> </u>
,000	6,099 Third Qtr.	 Third Qtr.	
,000	PY'09	 PY'10	
,000			<u> </u>
,000			

nt of Lohon Linensing C. Demulation



One-Stop Job Market Customers Served Program Years 2009 and 2010 Third Quarter Over Quarter Table

AGENCY	January 1, 2010 – March 31, 2010	January 1, 2011 – March 31, 2011
<u>MD Workforce Exchange</u>		
Early Intervention	223	239
Job Openings Received	1,693	1,763
Workforce Exchange Walk-ins	5,876	5,857
Department of Social Services		
Wor-Wic CC Preemployment Class	140	127
Orientation	228	254
Customers Assisted With Transportation	1,727	2,636
Customer Walk-Ins	1,694	1,733
Temporary Cash Assistance	208	382
Temporary Cash Assistance	200	562
Div. of Rehabilitation Services		
Customers Served	340	329
Telamon Corporation		
Employment/Training	329	54
Emergency Assistance	12	16
Housing Counseling	5	5
Translation	14	5
Food Pantry	582	592
EWP (ESL) Class	169	336
ESL Lab	128	154
Out-of-School Youth	59	104
ARRA Youth	42	*
Project Stride Older Youth	*	*
GED Class	101	108
Other Services	8	*
Shiel Services	0	
Tri-County Workforce		
<u>Development</u>		
Referred to Life Skills	50	43
Enrolled Into Life Skills	35	23
Completed Life Skills	29	18
Customers Served	1,276	678
Assessment	29	18
Work Experience/Community Services	*	169
Day Care	*	348
÷ •		

* Denotes activity not tracked this period

One-Stop Job Market Customers Served Program Years 2009 and 2010 Third Quarter Over Quarter Table

172 280 229 164 24 29 5 11 70	179 287 240 152 151 96 38 92 85
280 229 164 24 29 5 11	287 240 152 151 96 38 92
280 229 164 24 29 5 11	287 240 152 151 96 38 92
229 164 24 29 5 11	240 152 151 96 38 92
229 164 24 29 5 11	240 152 151 96 38 92
229 164 24 29 5 11	240 152 151 96 38 92
164 24 29 5 11	152 151 96 38 92
24 29 5 11	151 96 38 92
29 5 11	96 38 92
5	38 92
11	92
	-
70	85
54	161
84	30
84	161
1	0
0	0
4	2
27	46
21	23
36	19
	\$8,38387
	86
Small business, Manufacturing, Health Care, Construction	Insurance, Manufacturing, Health Care
1,357	1,391
	84 84 1 0 4 27 21 36 \$20,151 172 Small business, Manufacturing, Health Care, Construction

* Denotes activity not tracked this period